

# 22-23 Climate Survey for Students

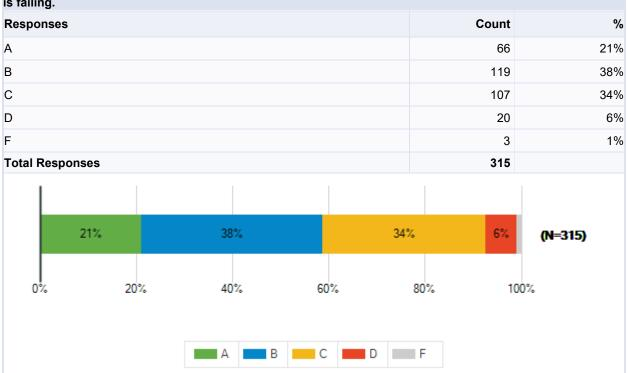
**Survey Results** 

#### **Briscoe Junior High**

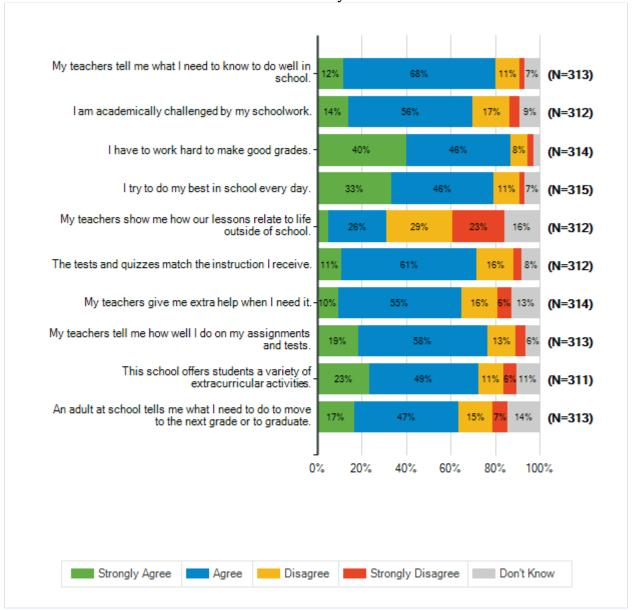
Lamar Consolidated ISD February 1 - March 21, 2023



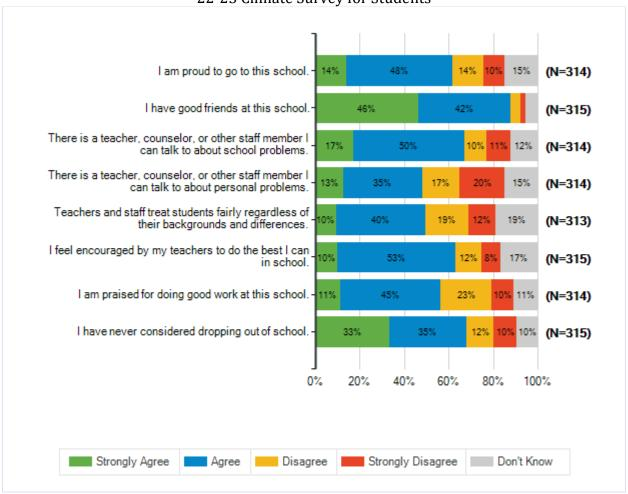
Students receive grades of A, B, C, D or F to report the quality of their work. What grade would you give the overall quality of the education at your school? On this scale, A represents outstanding, C is average and F is failing.



&r	nbsp						
Нс	ow strongly do you agree or d	lisagree wit	h each of th	e following sta	atements?		
		Strongly Agree	Agree	Disagree	Strongly Disagree	Don't Know	Total Responses
	My teachers tell me what I	37	214	34	6	22	
(a)	need to know to do well in school.	12%	68%	11%	2%	7%	313
	Laws and desirable about a second	44	174	52	14	28	
(b)	I am academically challenged by my schoolwork.	14%	56%	17%	4%	9%	312
	I have to work hard to make	126	146	24	9	9	
(c)	I have to work hard to make good grades.	40%	46%	8%	3%	3%	314
	I try to do my host in school	105	145	36	8	21	
(d)	I try to do my best in school every day.	33%	46%	11%	3%	7%	315
	My teachers show me how	16	82	92	72	50	
(e)	our lessons relate to life outside of school.	5%	26%	29%	23%	16%	312
	The tests and quizzes match	35	189	51	12	25	
(f)	the instruction I receive.	11%	61%	16%	4%	8%	312
	My topoboro givo mo ovtro	30	174	50	20	40	
(g)	My teachers give me extra help when I need it.	10%	55%	16%	6%	13%	314
	My teachers tell me how well	58	181	40	14	20	
(h)	I do on my assignments and tests.	19%	58%	13%	4%	6%	313
	This school offers students a	73	152	35	18	33	
(i)	variety of extracurricular activities.	23%	49%	11%	6%	11%	311
	An adult at school tells me	52	147	48	21	45	
(j)	what I need to do to move to the next grade or to graduate.	17%	47%	15%	7%	14%	313



&n	bsp						
Но	w strongly do you agree or d	lisagree wit	h each of th	e following st	atements?		
		Strongly Agree	Agree	Disagree	Strongly Disagree	Don't Know	Total Responses
	I am musual to us to this	44	150	43	30	47	
(a)	I am proud to go to this school.	14%	48%	14%	10%	15%	314
	I have good friends at this	146	131	13	8	17	
(b)	school.	46%	42%	4%	3%	5%	315
	There is a teacher, counselor,	54	157	31	33	39	
(c)	or other staff member I can talk to about school problems.	17%	50%	10%	11%	12%	314
	There is a teacher, counselor, or other staff member I can	40	111	53	63	47	
(d)	talk to about personal problems.	13%	35%	17%	20%	15%	314
	Teachers and staff treat students fairly regardless of	30	125	60	38	60	
(e)	their backgrounds and differences.	10%	40%	19%	12%	19%	313
	I feel encouraged by my	32	167	37	26	53	
(f)	teachers to do the best I can in school.	10%	53%	12%	8%	17%	315
	Lam praised for doing good	36	141	72	30	35	
(g)	I am praised for doing good work at this school.	11%	45%	23%	10%	11%	314
	I have never considered	105	109	39	32	30	
(h)	dropping out of school.	33%	35%	12%	10%	10%	315

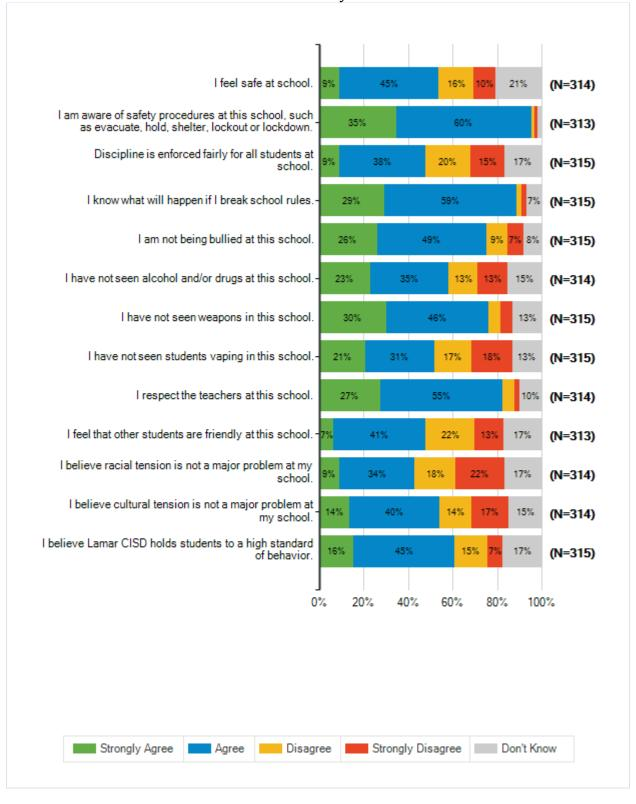


	ıbsp						
Ho	ow strongly do you agree or d	lisagree wit Strongly Agree	Agree	e following st Disagree	Strongly Disagree	Don't Know	Total Response
	I receive support that	22	157	58	18	58	-
(a)	addresses my individual needs.	7%	50%	19%	6%	19%	313
	I receive the support I need to	41	168	49	15	40	
b)	prepare for the next grade level/life after high school.	13%	54%	16%	5%	13%	313
	NA. 4	36	182	36	13	47	
c)	My teacher(s) is/are available when needed.	11%	58%	11%	4%	15%	314
		43	150	48	22	50	
d)	I adapt to changes easily.	14%	48%	15%	7%	16%	313
		33	126	63	44	47	
e)	I handle frustrations well.	11%	40%	20%	14%	15%	313
	I can complete all my	50	158	55	13	39	
(f)	assignments in a timely manner.	16%	50%	17%	4%	12%	315
		ed to prepare evel/life after h	for the next high school.	13%	54%	16% 13%	(N=313) (N=313)
	My teacher(s) is/ar	e available wh	hen needed 1	11%	58%	11% 15%	(N=314)
	I	adapt to char	nges easily	14% 4	8% 15	<mark>% 7%</mark> 16%	(N=313)
		l handle frustr	rations well 1	1% 40%	20%	14% 15%	(N=313)
	I can complete all my assignm	ments in a tim	ely manner	16%	50%	17% 12%	(N=315)
			] 0%	5 20%	40% 60%	80% 100%	6
	Strongly Agree	Agree	Disagre	e Stron	gly Disagree	Don't Knov	v

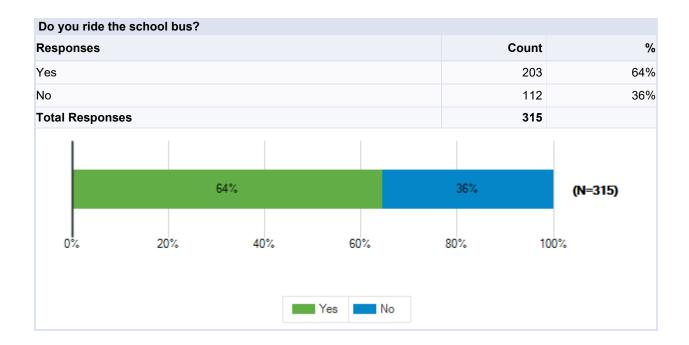
&r	bsp						
Нс	ow strongly do you agree or d	lisagree with	each of the	following sta	atements?		
		Strongly Agree	Agree	Disagree	Strongly Disagree	Don't Know	Total Responses
	A principal, teacher, guidance counselor, or college &	0	0	0	0	0	
(a)	career facilitator has given me advice on how to apply for scholarships.	0%	0%	0%	0%	0%	0
	A principal, teacher, guidance counselor, or college & career facilitator has given	0	0	0	0	0	
(b)		0%	0%	0%	0%	0%	0
	A principal, teacher, guidance counselor, or college &	0	0	0	0	0	
(c)	career facilitator has explored post-high school career and education paths with me.	0%	0%	0%	0%	0%	0
	TI	here were n	o response	es to this qu	iestion.		

#### &nbsp How strongly do you agree or disagree with each of the following statements? Strongly Strongly Total Agree Disagree **Don't Know** Agree Disagree Responses 123 159 16 7 10 My parents/guardians ask me about my day at school. 315 39% 50% 5% 2% 3% 61 153 55 8 38 My parents/guardians (b) participate in school activities 315 19% 49% 17% 3% 12% with me. My parents/guardians 54 143 51 6 61 (c) communicate with my teachers about how I am 315 17% 45% 16% 2% 19% doing in school. My parents/guardians or 104 163 24 6 18 other family members help 315 me with my homework if I 33% 52% 8% 2% 6% ask. My parents/guardians ask me about my day at school. -39% 50% (N=315)My parents/guardians participate in school activities 49% 12% (N=315)with me. My parents/guardians communicate with my teachers 16% 19% (N=315)about how I am doing in school. My parents/guardians or other family members help me 33% (N=315)with my homework if I ask. 0% 20% 40% 60% 80% 100% Agree Strongly Agree Strongly Disagree Don't Know Disagree

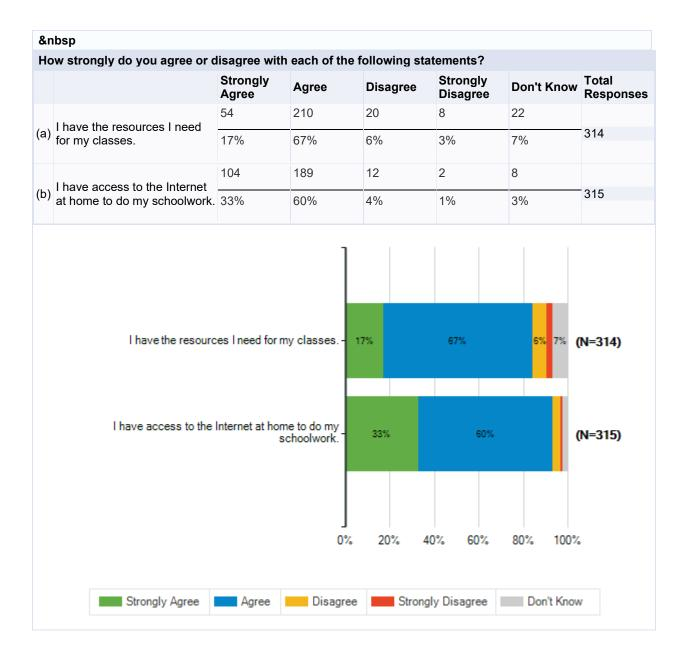
How strongly do you agree or disagree with each of the following statements?								
НО	w strongly do you agree or d	Strongly Agree	Agree	Disagree	Strongly Disagree	Don't Know	Total Responses	
		29	140	49	30	66	•	
(a)	I feel safe at school.	9%	45%	16%	10%	21%	314	
	I am aware of safety procedures at this school,	109	189	5	4	6		
(b)	such as evacuate, hold, shelter, lockout or lockdown.	35%	60%	2%	1%	2%	313	
	D	29	121	64	48	53	215	
(c)	Discipline is enforced fairly for all students at school.	9%	38%	20%	15%	17%	315	
	I leave what will be a second if I	92	187	7	7	22		
(d)	I know what will happen if I break school rules.	29%	59%	2%	2%	7%	315	
		82	155	29	23	26		
(e)	I am not being bullied at this school.	26%	49%	9%	7%	8%	315	
	I have not seen alcohol	72	111	41	42	48		
(f)	and/or drugs at this school.	23%	35%	13%	13%	15%	314	
	I have not seen weapons in	95	145	17	17	41		
(g)	this school.	30%	46%	5%	5%	13%	315	
	I have not seen students	66	97	52	58	42		
(h)	vaping in this school.	21%	31%	17%	18%	13%	315	
	I respect the teachers at this	86	173	17	7	31		
(i)	I respect the teachers at this school.	27%	55%	5%	2%	10%	314	
		21	129	69	40	54		
(j)	I feel that other students are friendly at this school.	7%	41%	22%	13%	17%	313	
	I believe racial tension is not	29	106	58	68	53		
(k)	a major problem at my school.	9%	34%	18%	22%	17%	314	
	I believe cultural tension is	43	127	45	52	47		
(I)	not a major problem at my school.	14%	40%	14%	17%	15%	314	
	I believe Lamar CISD holds	49	143	46	22	55		
(m)	students to a high standard of behavior.	16%	45%	15%	7%	17%	315	

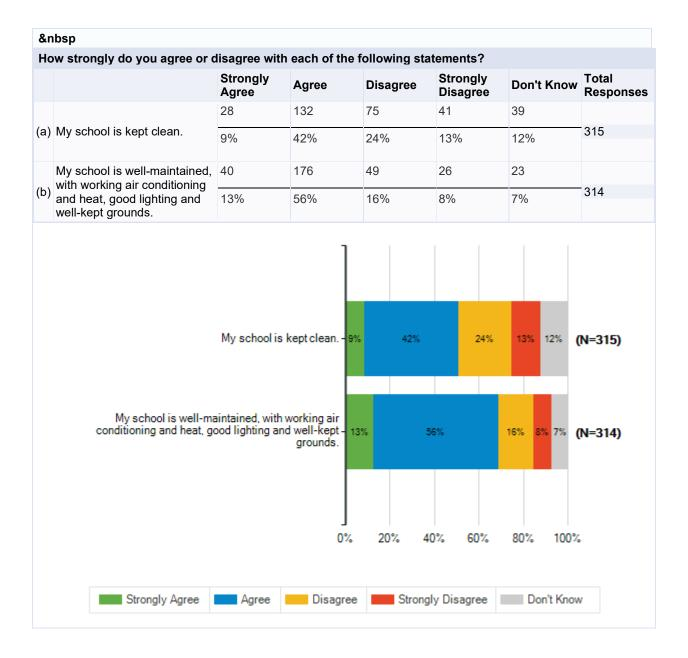


	llying	Strongly			Strongly		Total
		Agree	Agree	Disagree	Disagree	Don't Know	Response
	If I tell a teacher or other adult that someone is bullying me,	41	136	46	24	68	
a)	that person will do something to help.	13%	43%	15%	8%	22%	315
	Students here make it clear	23	84	91	66	51	
o)	that bullying is not tolerated.	7%	27%	29%	21%	16%	315
	Tanahawa hawa waska it alaaw	72	154	30	19	39	
c)	Teachers here make it clear that bullying is not tolerated.	23%	49%	10%	6%	12%	314
	If I tell a teacher or ot bullying me, that person v			13% 439	6 15%	8% 22%	(N=315)
		will do someth	ning to help. <sup>- 1</sup>	13% 43° % 27%			(N=315) (N=315)
	bullying me, that person v	will do someth	llying is not tolerated.			21% 16%	
	bullying me, that person v Students here make it	will do someth	llying is not tolerated.	% 27%	29%	21% 16%	(N=315)
	bullying me, that person v Students here make it	will do someth	llying is not tolerated.	% 27% 23%	29%	21% 16%	(N=315) (N=314)



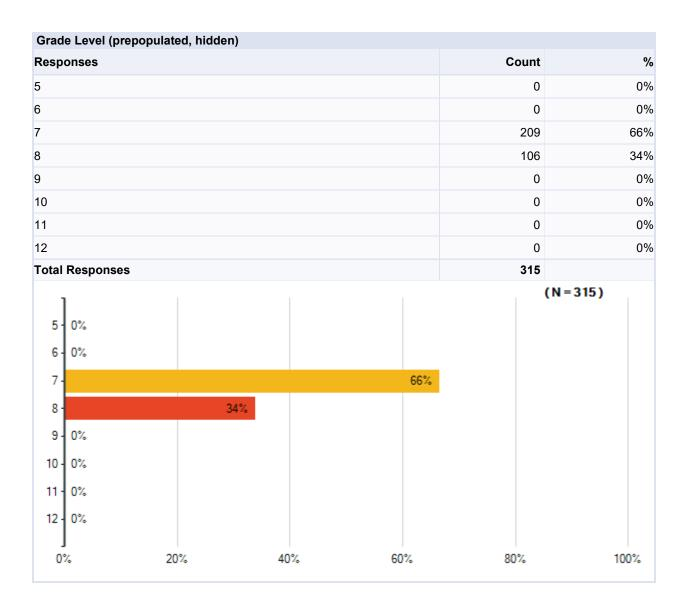
	Strongly Agree	Agree	Disagree	Strongly Disagree	Don't Know	Total Responses
I fool oofs when I am on my	25	113	19	16	30	
I feel safe when I am on my school bus.	12%	56%	9%	8%	15%	203
I fool out while weiting at the	44	117	12	8	21	
I feel safe while waiting at the school bus stop.	22%	58%	6%	4%	10%	202
	18	68	31	79	7	
My school bus runs on time most days.	9%	33%	15%	39%	3%	203
l feel safe wh	en I am on my	school bus	12%	56%	9% 8% 15% (	N=203)
l feel safe wh			12%	58%	· ·	N=203) N=202)
l feel safe while wai		ool bus stop	22%		6% 10% (	•
l feel safe while wai	ting at the scho	ool bus stop	22%	58%	6% 10% (	N=202)

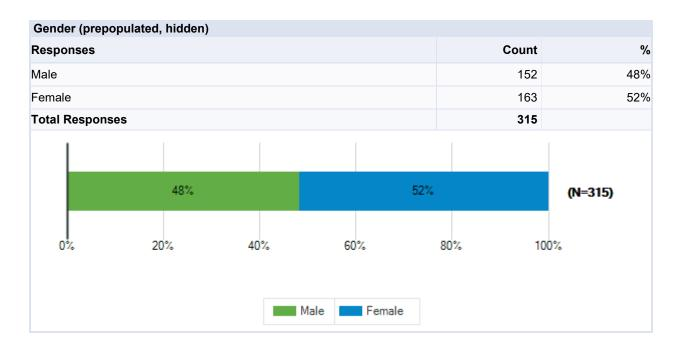


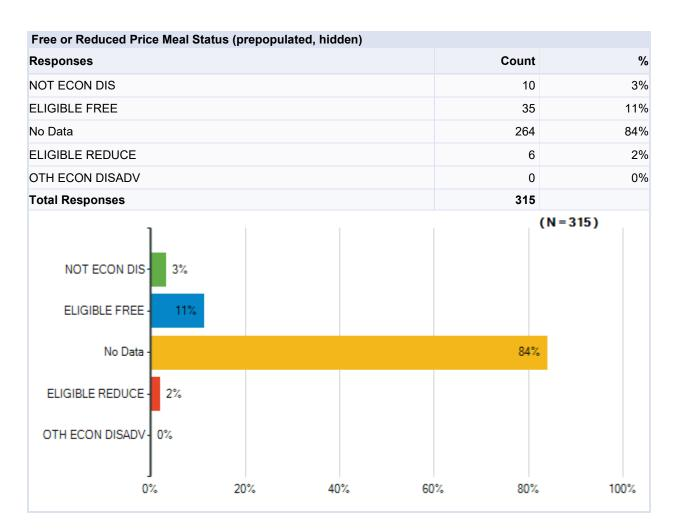


#### **Overall Perceptions of Equity** Thinking about Lamar CISD, how strongly do you agree or disagree with each of the following statements? Strongly Strongly **Total** Agree Disagree **Don't Know** Agree Disagree Responses 41 178 24 15 54 All students have equitable (a) access and opportunity to 312 13% 17% 57% 8% 5% succeed. 7 34 167 29 76 The district distributes (b) resources equitably to all 313 11% 53% 9% 2% 24% schools in the district. The campus equitably 40 171 16 16 70 represents students and (c) families of diverse 313 13% 55% 5% 22% 5% backgrounds. 24 139 29 14 107 (d) Curriculum materials are culturally diverse. 313 8% 44% 9% 4% 34% All students have equitable access and opportunity to 57% 17% (N=312)succeed. The district distributes resources equitably to all 53% 24% (N=313)schools in the district. The campus equitably represents students and families 22% (N=313)of diverse backgrounds. Curriculum materials are culturally diverse. - 8% 44% 34% (N=313)0% 20% 40% 60% 80% 100% Strongly Agree Strongly Disagree Don't Know Agree Disagree

#### **Culture and Climate** Thinking about your school, how strongly do you agree or disagree with each of the following statements? Strongly Strongly Agree Disagree **Don't Know** Agree Disagree Responses 64 166 7 15 62 School leaders and staff at (a) my school are welcoming to 314 20% 53% 5% 2% 20% families of all cultures. 7 School leaders and staff at 168 13 67 59 my school are welcoming to 314 families of all economic 19% 54% 4% 2% 21% backgrounds. School leaders and staff at 60 173 18 8 55 my school are welcoming to (c) families of all 314 19% 3% 18% 55% 6% races/ethnicities. 59 181 11 6 57 School leaders and staff at (d) my school are welcoming to 314 19% 58% 4% 2% 18% families of all religions. School leaders and staff at 59 182 7 8 57 my school are welcoming to 313 families who speak 19% 58% 2% 3% 18% languages other than English. School leaders and staff at my school are welcoming to 20% 53% 20% (N=314)families of all cultures. School leaders and staff at my school are welcoming to 19% 21% (N=314)families of all economic backgrounds. School leaders and staff at my school are welcoming to 19% 55% 18% (N=314)families of all races/ethnicities. School leaders and staff at my school are welcoming to 18% 58% (N=314)families of all religions. School leaders and staff at my school are welcoming to 19% 58% 18% (N=313)families who speak languages other than English. 0% 20% 40% 60% 80% 100% Strongly Agree Agree Disagree Strongly Disagree



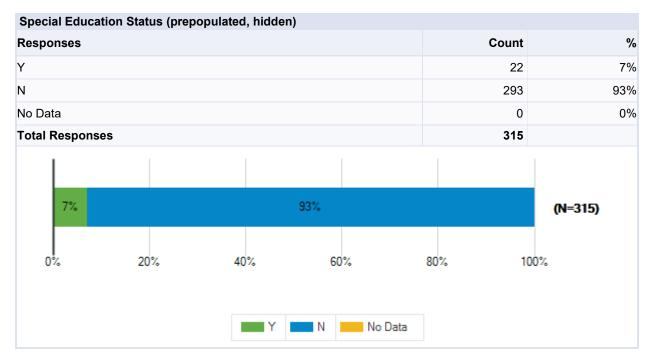


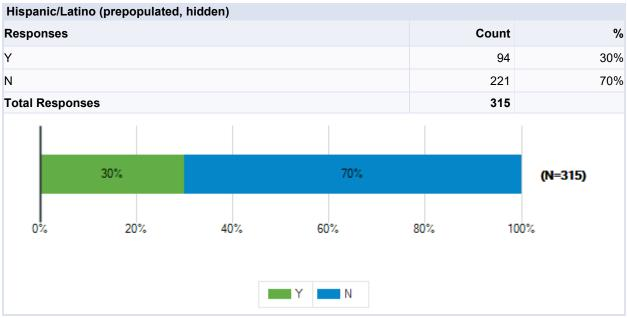


Language Spoken at Home(prepopulated, hidden)	Count	0/
Responses	Count	%
AFRIKAANS	0	0%
AKAN	0	0%
ALBANIAN, TOSK	0	0%
AMHARIC	0	0%
ARABIC	8	3%
BALINESE	0	0%
BENGALI	1	0%
BOSNIAN	0	0%
BURMESE	0	0%
CAMBODIAN	0	0%
CANTONESE	0	0%
CEBUANO	0	0%
CHAOCHOW/TEOCHIU	1	0%
CHINESE	0	0%
CROATIAN	0	0%
CROW	0	0%
CZECH	0	0%
EFIK	0	0%
ENGLISH	236	75%
ESKIMO	0	0%
ESTONIAN	0	0%
ETHIOPIC	0	0%
EWE	0	0%
FARSI	1	0%
FINNISH	0	0%
FRENCH	2	1%
FUKIEN/HOKKIEN	0	0%
GERMAN	0	0%
GUJARATI	1	0%
HAINANESE	0	0%
HAITIAN-CREOLE	0	0%
HAKKA	0	0%
HAUSA	0	0%
HEBREW	0	0%
HINDI	0	0%
HUNGARIAN	0	0%
IBO/IGBO	0	0%
ILONGGO	1	0%

22 25 diffiate but vey for betweenes		
INDONESIAN	1	0%
ITALIAN	0	0%
JAPANESE	0	0%
KACHE	0	0%
KONKANI	0	0%
KOREAN	0	0%
KRIO	0	0%
KURDISH	0	0%
LAOTIAN	0	0%
LINGALA	0	0%
LITHUANIAN	0	0%
LUGANDA	0	0%
MALAY	0	0%
MALAYALAM	1	0%
MANDARIN	0	0%
MANDE	0	0%
MARATHI	0	0%
NATIVE AMERICAN LANGUAGES	0	0%
NEPALI	0	0%
NORWEGIAN	0	0%
No Data	0	0%
ORIYA	0	0%
OTHER LANGUAGES	1	0%
PANJABI	0	0%
PASHTO	2	1%
PILIPINO	3	1%
POLISH	0	0%
PORTUGUESE	0	0%
RUSSIAN	0	0%
SAMOAN	0	0%
SERBIAN	0	0%
SHANGHAI	0	0%
SHONA	0	0%
SIKKIMESE	0	0%
SINDHI	0	0%
SINHALESE	0	0%
SOMALI	0	0%
SOTHO	0	0%
SPANISH	38	12%
SWAHILI	4	1%
SWEDISH	0	0%

TAIWANESE/FORMOSAN/MIN NAN	0	0%
TAMIL	0	0%
TELUGU	0	0%
THAI	0	0%
TIBETAN	0	0%
TIGRINYA	0	0%
TIWA	0	0%
TURKISH	0	0%
UKRAINIAN	0	0%
URDU	2	1%
VIETNAMESE	10	3%
YORUBA	2	1%
Total Responses	315	





Race/Ethnicity (prepopulated, hidden)		
Responses	Count	%
White	177	56%
Asian	50	16%
American Indian or Alaskan Native	4	1%
Black or African American	81	26%
Native Hawaiian or Other Pacific Islander	3	1%
Total Responses	315	
Asian - 16%  American Indian or Alaskan Native - 1%  Black or African American - 26%  Native Hawaiian or Other Pacific Islander - 1%	56%	

